

Low PIM 4.3-10 Male to SMA Male Plenum Cable SPP-250-LLPL Coax with LF Solder

The 4.3-10 male to SMA male cable using SPP-250-LLPL coax, part number FMCA1814, from Fairview Microwave is in-stock and ships same day. This Fairview 4.3-10 to SMA cable assembly has a male to male gender configuration with 50 ohm corrugated SPP-250-LLPL coax. Fairview Microwave's corrugated RF cable assemblies are ideal for applications where durability and high power are needed. Our low PIM design offers excellent passive intermodulation performance with PIM levels better than -155 dBc. The FMCA1814 4.3-10 male to SMA male cable assembly operates to 5.8 GHz.

Custom versions of most RF cable assemblies can be built and shipped same day. Custom cable assembly lengths can be obtained by specifying the desired length on the web site at time of order or by contacting a sales representative. Other RF cable assembly value added services including connector orientation or clocking, heat shrink booting and labeling are also available. RF testing can also be performed to document the electrical performance of your cable assembly.

Electrical Specifications

| Description | Min | Т | ур | Max | ι | Inits |
|-------------------------|--------|-------|----------|-------|-------|------------|
| Frequency Range | DC | | | 5.8 | | GHz |
| VSWR | | | | 1.4:1 | | |
| Velocity of Propagation | | | 76 | | | % |
| RF Shielding | 100 | | | | | dB |
| Passive Intermodulation | | | | -155 | | dBc |
| Capacitance | | 27 [| 88.58] | | pF/f | t [pF/m] |
| Inductance | | 0.067 | ' [0.22] | | uH/f | t [uH/m] |
| DC Resistance Inner Cor | ductor | 3[| 9.84] | | Ω/100 | 0ft [Ω/Km] |

| Performance by | y Freq <mark>ue</mark> i | ıcy | | | | | | |
|---------------------|--------------------------|-------|-------|-------|-------|-------|--|--|
| Description | F1 | F2 | F3 | F4 | F5 | Units | | |
| Frequency | 0.45 | 0.7 | 1 | 2.5 | 5.8 | GHz | | |
| Insertion Loss (Max | .) 0.038 | 0.048 | 0.057 | 0.094 | 0.148 | dB/ft | | |
| | 0.12 | 0.16 | 0.19 | 0.31 | 0.49 | dB/m | | |

Electrical Specification Notes:

Insertion loss does not include the loss of the connectors. Insertion loss is estimated as 0.04*SQRT(FGHz) dB per connector.

Mechanical Specifications

Cable Assembly

Length* Weight

Cable

Cable Type Impedance Inner Conductor Type 0 in [0 mm] 0.2 lbs [90.72 g]

SPP-250-LLPL 50 Ohms Solid



FMCA1814

DATA SHEET

Configuration:

- 4.3-10 Male
- SMA Male
- SPP-250-LLPL

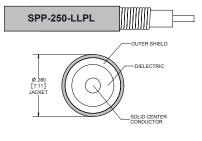
Features:

- Max Frequency 5.8 GHz
- Low PIM: -155 dBc Max
- Shielding Effectivity > 100 dB
- 76% Phase Velocity
- FEP Jacket
- IP67 (Mated)
- Low Loss with Excellent VSWR
- PIM Test Results Marked on Each Cable
- UL910 Plenum Rated Cable
- Extremely Flexible and Lightweight

Applications:

- General Purpose
- Laboratory Use
- Low PIM Applications
- DAS
- Mobile Networks
- In-Building Wireless
- Small Cells
- PIM Testing

Cable Diagram:



Fairview Microwave 301 Leora Ln., Suite 100 Lewisville, TX 75056 Tel: 1-800-715-4396 / (972) 649-6678 Fax: (972) 649-6689 www.fairviewmicrowave.com sales@fairviewmicrowave.com an INFINIT® brand



Inner Conductor Material and Plating Dielectric Type Number of Shields Outer Conductor Material and Plating Jacket Material Jacket Diameter Copper PTFE 1 Copper FEP, Blue 0.28 in [7.11 mm]

One Time Minimum Bend Radius Bending Moment 1.25 in [31.75 mm] 0.8 lbs-ft [1.08 N-m]

Connectors

| Description | Connector 1 | Connector 2 |
|-----------------------------|-----------------------|------------------|
| | 4 2 10 Mala | |
| Туре | 4.3-10 Male | SMA Male |
| Impedance | 50 Ohms | 50 Ohms |
| Contact Material & Plating | Brass, Silver | Brass, Gold |
| Dielectric Type | PTFE | PTFE |
| Body Material & Plating | Brass, Tri-Metal | Brass, Tri-Metal |
| Coupling Nut Material & Pla | ting Brass, Tri-Metal | Brass, Tri-Metal |
| | | |

Environmental Specifications

Temperature Operating Range

-55 to +165 deg C

Compliance Certifications (see product page for current document)

Plotted and Other Data

Notes:

How to Order

Part Number Configuration:

FMCA1814 - xx



Example: FMCA1814-12 = 12 inches long cable FMCA1814-100cm = 100 cm long cable

301 Leora Ln., Suite 100, Lewisville, TX 75056 | Tel: 1-800-715-4396 / (972) 649-6678 / Fax: (972) 649-6689






Low PIM 4.3-10 Male to SMA Male Plenum Cable SPP-250-LLPL Coax with LF Solder from Fairview Microwave has same day shipment for domestic and International orders. Our RF, microwave and millimeter wave products maintain a 99% availability and are part of the broadest selection in the industry.

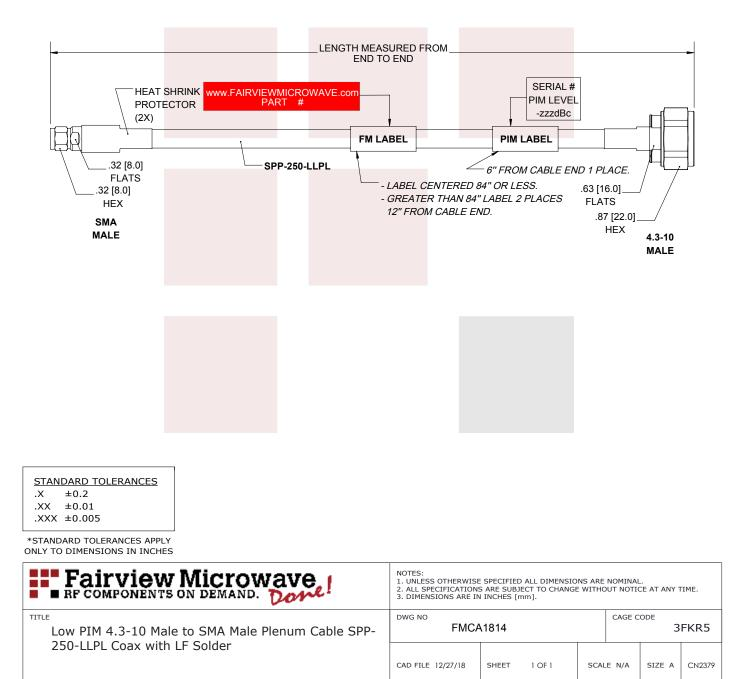
Click the following link to obtain additional part information: Low PIM 4.3-10 Male to SMA Male Plenum Cable SPP-250-LLPL Coax with LF Solder FMCA1814

URL: https://www.fairviewmicrowave.com/4.3-10-male-sma-male-cable-spp250llpl-coax-fmca1814-p.aspx









301 Leora Ln., Suite 100, Lewisville, TX 75056 | Tel: 1-800-715-4396 / (972) 649-6678 / Fax: (972) 649-6689