

FMCA1629-12 **DATA SHEET**

Slide-On BMA Jack 2 Hole Flange to TNC Male Cable FM-SR141TBJ Coax in 12 Inch

The BMA jack slide-on 2 hole flange to TNC male 12 inch cable using FM-SR141TBJ coax, part number FMCA1629-12, from Fairview Microwave is in-stock and ships same day. This Fairview BMA to TNC cable assembly has a jack to male gender configuration with 50 ohm formable FM-SR141TBJ coax. Fairview Microwave's formable RF cable assemblies provide an alternative to costly pre-formed semirigid assemblies since they are hand formable. The FMCA1629-12 BMA jack to TNC male cable assembly operates to 6 GHz. Our RF cable assembly with BMA 2 hole flange interface allows designers to create external connections on their product enclosures, and can be used in a variety of other rack mount and panel mount applications.

Custom versions of most RF cable assemblies can be built and shipped same day. Custom cable assembly lengths can be obtained by specifying the desired length on the web site at time of order or by contacting a sales representative. Other RF cable assembly value added services including connector orientation or clocking, heat shrink booting and labeling are also available. RF testing can also be performed to document the electrical performance of your cable assembly.

Electrical Specifications

<u>-</u>						
Description	Min	Т	ур	Max	ι	Jnits
Frequency Range	DC			6		GHz
VSWR				1.5:1		
Return Loss				15.56		dB
Velocity of Propagation		-	70			%
RF Shielding	100					dB
Group Delay		1.43 [4.69]		ns/f	ns/ft [ns/m]	
Capacitance		29 [95.14]		pF/ft [pF/m]		

Performance by Frequency

Description	F1	F2	F3	F4	F5	Units
Frequency	0.25	0.5	1	2.5	6	GHz
Insertion Loss (Typ.)	0.25	0.28	0.32	0.38	0.51	dB

Mechanical Specifications

Cable Assembly

Lenath* Diameter 12 in [304.8 mm] 0.74 in [18.8 mm]

Cable

Cable Type Impedance Inner Conductor Type Inner Conductor Material and Plating Dielectric Type Number of Shields Shield Layer 1 Jacket Material

FM-SR141TBJ 50 Ohms

Solid Copper Clad Steel, Silver PTFE Tinned Copper Braid FEP, Black



Configuration:

- Slide-On BMA Jack 2 Hole Flange
- TNC Male
- FM-SR141TBJ

Features:

- Max Frequency 6 GHz
- Shielding Effectivity > 100 dB
- 70% Phase Velocity
- FEP Jacket

Applications:

- General Purpose
- Laboratory Use
- Rack and Panel
- BMA Cable RF Backplanes
- Phased Array Interconnects
- High Speed Switching Networks
- Blind Mate BMA Test

Fairview Microwave 301 Leora Ln., Suite 100 Lewisville, TX 75056 Tel: 1-800-715-4396 / (972) 649-6678 Fax: (972) 649-6689 www.fairviewmicrowave.com sales@fairviewmicrowave.com





Jacket Diameter 0.161 in [4.09 mm]

One Time Minimum Bend Radius 0.315 in [8 mm]
Repeated Minimum Bend Radius 1.575 in [40.01 mm]

Connectors

Description	Connector 1	Connector 2		
Туре	BMA Jack	TNC Male		
Mount Method	2 Hole Flange			
Impedance	50 Ohms	50 Ohms		
Connection Method	Slide-On			
Contact Material & Plating	Beryllium Copper, Gold	Brass, Gold over Nickel		
Dielectric Type	PTFE	PTFE		
Outer Cond Material & Platin	ng Beryllium Copper, Gold			
Body Material & Plating	Brass, Tri-Metal	Brass, Nickel		
Coupling Nut Material & Plat	ting	Brass, Nickel		

Mechanical Specification Notes:

Compliance Certifications (see product page for current document)

Plotted and Other Data

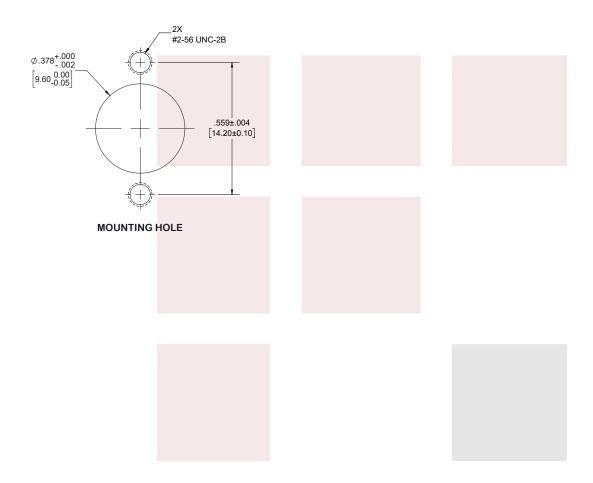
Notes:

^{*}All cable assemblies have a length tolerance of 1.5% or \pm 3/8", whichever is greater.





Typical Performance Data



How to Order

Example: FMCA1629-12 = 12 inches long cable

FMCA1629-100cm = 100 cm long cable






Slide-On BMA Jack 2 Hole Flange to TNC Male Cable FM-SR141TBJ Coax in 12 Inch from Fairview Microwave has same day shipment for domestic and International orders. Our RF, microwave and fiber optic products maintain a 99% availability and are part of the broadest selection in the industry.

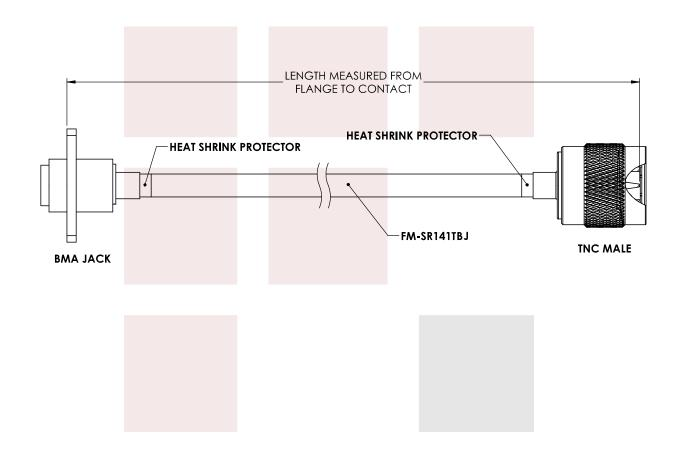
Click the following link to obtain additional part information: Slide-On BMA Jack 2 Hole Flange to TNC Male Cable FM-SR141TBJ Coax in 12 Inch FMCA1629-12

URL: https://www.fairviewmicrowave.com/bma-jack-tnc-male-cable-fm-sr141tbj-coax-fmca1629-12-p.aspx









STANDARD TOLERANCES ,X ±0,2 ,XX ±0,01

XXX ±0.005

*STANDARD TOLERANCES APPLY ONLY TO DIMENSIONS IN INCHES

FAIRVIEW MICROWAVE INC. ALLEN, TX 75013 WWW.FAIRVIEWMICROWAVE.COM	NOTES: 1, UNLESS OTHERWISE SPECIFIED ALL DIMENSIONS ARE NOMINAL, 2. ALL SPECIFICATIONS ARE SUBJECT TO CHANGE WITHOUT NOTICE AT ANY TIME, 3. DIMENSIONS ARE IN INCHES [mm].					
Slide-On BMA Jack 2 Hole Flange to TNC Male Cable FM-SR141TBJ Coax in 12 Inch	DWG NO FMCA1629			CAGE CODE 3FKR5		
TH SKITIDS COOK III 12 IIICII	CAD FILE 12/25/17	SHEET	SCAL	LE N/A SIZE A	CN2245	